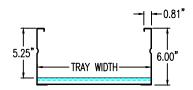
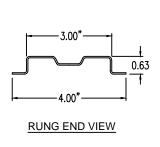
### Steel Ladder/Ventilated Tray

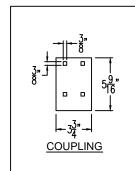
# LES63/VES63 Series

#### TRAY END VIEW



Siderail: 6.00" Load Depth: 5.25"





### **CSA Load Class:E**

#### Manufactured in Canada by Niedax CER

#### LES63/VES63 STRAIGHT SECTION

#### **General Information**

**TRAY DESIGN**: Construction and markings are per the latest edition of CSA C22.2 No.126.

**TRAY GROUNDING CAPABILITY:** Classified as an equipment grounding conductor per N.E.C. 392.7 with a maximum 1600 ampere rating UL Cross Sectional area:1.20 in<sup>2</sup>

**CONNECTORS:** Supplied in pairs with hardware. Splice resistance is less than 0.00033 ohms. Standard hardware: 5/16" cadmium-plated with clear zinc topcoat. Stainless steel hardware is available upon request.

Material: Galvanized Steel

Load Rating\*: 200lbs/ft with supports at 10ft apart.

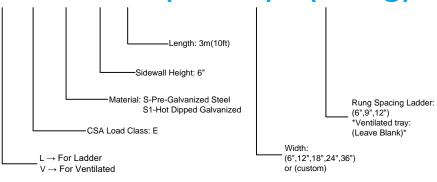
\*Load rating is based on simple beam tests per NEMA VE1 on 36" wide cable tray with rungs spaced on 12" centers. Cable trays will support, without collapse, concentrated load over and above published loads. Published load safety factor is 1.5.

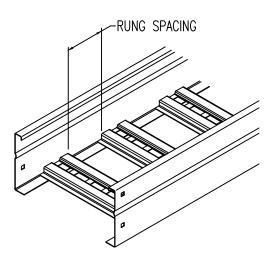




## STEEL LADDER/VENTILATED TRAY ORDERING DATA EXAMPLE

## **LES63-(Width)-(Rung)**





NOTES:

\* CSA Ventilated tray has a rung spacing of 4" between rungs.

2799 Barton St E Hamilton, ON L8E 2J8 Toll Free: 1 877.213.8045 Phone:905.337.7522 Cerinc.ca

